



© 2024 Franckh-Kosmos Verlags-GmbH & Co. KG • Pfizerstrasse 5-7 • 70184 Stuttgart, DE

This work, including all its parts, is copyright protected. Any use outside the specific limits of the copyright law is prohibited and punishable by law without the consent of the publisher. This applies specifically to reproductions, translations, microfilming, and storage and processing in electronic systems and networks. We do not guarantee that all material in this work is free from other copyright or other protection.

Concept: Richard Schmising

Editorial: Richard Schmising

Technical product development: Dervl Tiahia

Product design: Manuel Aydt, aydtdesign, Pforzheim Design concept for instructions: Atelier Bea Klenk,

Layout of packaging and instructions: Michael Schlegel, Würzburg

English manual editing: Ava Tessitore, Hannah Mintz 3D illustrations for instructions and packaging: Andreas

Design concept & packaging design: Peter Schmidt Group, Hamburg

Additional graphics and layout: Dan Freitas

We reserve the right to make technical changes.

Web: www.thamesandkosmos.co.uk Printed in Germany/Imprimé en Allemagne

1st Edition @ 2024 Thames & Kosmos, LLC.

Thames & Kosmos® is a registered trademark of

Distributed in North America by Thames & Kosmos,

Distributed in United Kingdom by Thames & Kosmos UK

Providence, RI, USA

Thames & Kosmos, LLC.

LLC, Providence, RI 02903

Web: www.thamesandkosmos.com

LP, Cranbrook, Kent TN173HE Phone: 01580 713000:

Phone: 800-587-2872-

Do you have any questions? Our tech support team would be glad to help you!

Thames & Kosmos US Email: support@ thamesandkosmos.com Phone: 1-800-587-2872 Thames & Kosmos UK Web: thamesandkosmos. co.uk

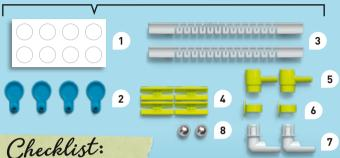
Phone: 01580 713000





## KIT CONTENTS

## What's in your expansion pack:



J	No.	Description (	Quantity	Part No.	
0	1	Sheet with	1	726192	
		nano-adhesive pads			
0	2	Adapter	4	726603	
0	3	Track	2	726605	
0	4	Track bridge	4	726606	
0	5	Flex-corner, entrance	2	728309	
0	6	Flex-corner, ring adap	ter2	728310	
0	7	Flex-corner, exit	2	728311	
0	8	Metal marble	2	726604	

# Good to know!

You can reorder extra nano-adhesive pads and metal marbles from our website.





You will also need a Gecko Run Starter Set or Deluxe Starter Set. Its instructions contain all the information about the components and the instructions for safe handling of the Gecko Run parts.



## WARNING!

Not suitable for children under 3 years. Choking hazard — small parts and small balls may be swallowed or inhaled. Keep the packaging and instructions as they contain important information.



## YOUR NEW TRICK

#### Flex-Corner


The flex-corner makes your Gecko Run even more versatile. Whether you need to navigate around corners or avoid obstacles, your flex-corner makes it possible. To get started, click the three parts of the flex-corner together and stick a nano-adhesive pad to the ring adapter.



### TIPS AND TRICKS


Get to know the first function of your flex-corner: Whether your playing surface is a closet, a refrigerator, or something completely different: It's finally easy to go around corners. If you want to turn around a projecting corner, take your flex-corner apart and reassemble it without the ring adapter. The flex-corner will be held in place by the track adapters and bridges.







IT'S BEST TO USE THE FLEX-CORNER WITH TWO TRACK BRIDGES. YOU WILL FIND FOUR OF THEM IN THIS EXPANSION.



But that's not all your flex-corner can do! If you connect two flexcorners using a track and track bridges, you can circumvent an obstacle — whether it's a window frame or another Gecko Run track.

You can also use two flexcorners, connected using tracks and track bridges, to connect two separate playing surfaces no matter what angle you have to turn.







YOUR FLEX-CORNER IS ALSO THE PERFECT TOOL TO MOVE
YOUR MARBLE AWAY FROM THE PLAYING SURFACE AND
INTO THE ROOM — FOR INSTANCE, TO DIRECT
IT INTO A SEPARATE MARBLE RUN
YOU DESIGNED.

-corner!